

# Algoma's Regional LABOUR MARKET SNAPSHOT



#### Disclaimer

The report does not reflect the view of the sponsors and is solely the work of the Algoma Workforce Investment Corporation. The material contained in this report is drawn from a variety of sources considered to be reliable. We make no representation or warranty, express or implied, as to its accuracy or completeness. In providing this material, AWIC does not assume any responsibility or liability.

For further information regarding this report, please contact: Jonathan Coulman Executive Director



This Employment Ontario project is funded in part the Government of Canada and by the Government of Ontario.

4 - 9

### Algoma's Labour Market

10 - 18

East Algoma's Labour Market

19 - 25

Sault Ste. Marie's Labour Market

26 - 27

Superior East's Labour Market

This document may be freely quoted and reproduced with obtaining the permission of the Algoma Workforce Investment Corporation provided that no changes whatsoever are made the text and the Algoma Workforce Investment Corporation is acknowledged as author. The information presented in this report is current at the time of printing. The views expressed in this report do not necessarily reflect those of the Government of Canada or the Government of Ontario.

## Algoma's LABOUR MARKET

Algoma's local labour market is made up of a diverse range of occupations in a variety of sectors. This report is meant to highlight the different sectors of employment, their relative size in terms of employment, and the variations around the region.

In general, employers are divided into broad types of sectors:

- Goods-Producing Sector organizations that make things.
- Services-Producing Sector organizations that provide services.

In general, 81% of jobs in Algoma are in the Services Sector and 19% of jobs are in the Goods-Producing Sector. As you move around the region this ratio varies, especially when we look at the Superior East Region where a greater proportion of jobs are in the Goods-Producing Sector due to the size of the mining industry in the region.

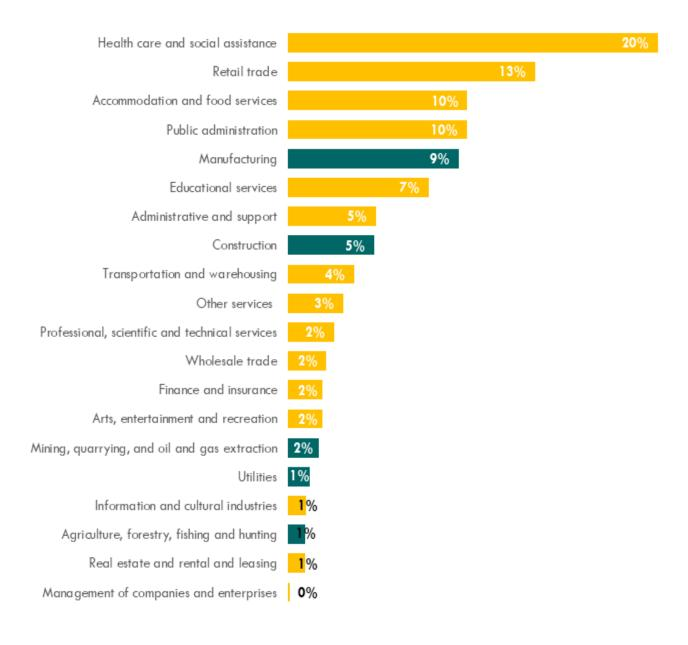
This report also highlights the most common occupations across the region. Again, these vary as you move around the region.

Finally, we look at Online Job Postings from 2020 to determine which jobs and skills are most in-demand around the region.

81% of jobs in Algoma are in the Services-Producing Sector – which includes Healthcare, Retail, Education, and all levels of Government (Shown in yellow).

19% of jobs in Algoma are in the Goods-Producing Sector – which includes Manufacturing, Utilities, and Construction (Shown in green).

## Industries (2-Digit) in Algoma

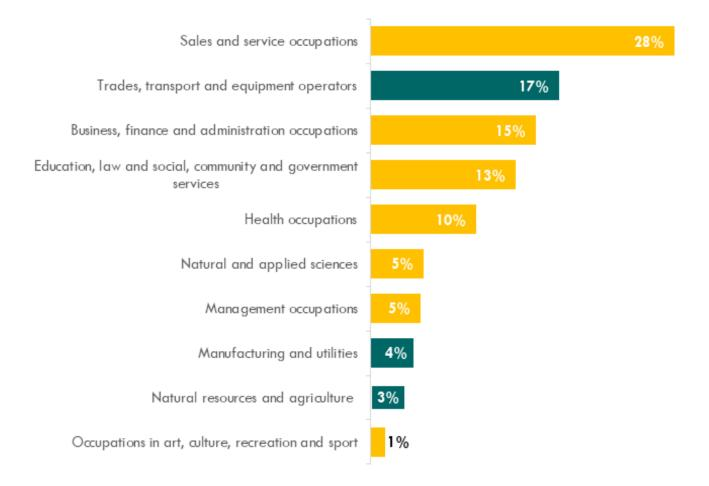


As you might expect, the ranking of occupations (by job classification) follows the same trends as the Industry makeup in Algoma.

Most individuals work in Sales and Service occupations, which are also the top occupations in the province. Occupations associated with Services Producing Sectors shown in yellow.

Occupations associated with Goods Producing Sectors are shown in green.

## Occupations (1-Digit) in Algoma



The highest paying sectors are the Goods Producing Sectors. These sectors have occupations that generally require specialized skill sets and training to work in them.

Services Producing Sectors are shown in yellow. Goods Producing Sectors are shown in green.

## Industries (2-Digit) in Algoma by Wages

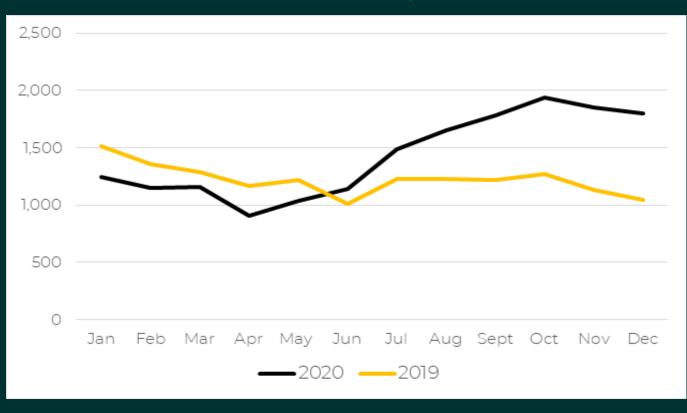
Utilities	\$88,048
Manufacturing	\$72,134
Mining, quarrying, and oil and gas extraction	\$71,102
Management of companies and enterprises	\$68,370
Public administration	\$62,826
Educational services	\$55,512
Construction	\$55,147
Professional, scientific and technical services	\$50,103
Wholesale trade	\$49,841
Transportation and warehousing	\$49,552
Health care and social assistance	\$47,465
Agriculture, forestry, fishing and hunting	\$47,079
Finance and insurance	\$43,433
Information and cultural industries	\$36,880
Arts, entertainment and recreation	\$35,778
Other services (except public administration)	\$34,785
Administrative and support, waste management and	\$33,747
Real estate and rental and leasing	\$29,308
Retail trade	\$26,125
Accommodation and food services	\$17,918

## Job **Postings**

AWIC tracks online job postings in Algoma as an indication of the types of jobs and skills that are in demand.

As a result of COVID restrictions, job postings dropped immediately in March and April 2020. However, as the restrictions relaxed, job postings rose across the region and were significantly higher than 2019 postings.

## Monthly Online Job Postings



The types of jobs being posted were also influenced by COVID. Demand for Health Care occupations has always been strong, but we saw an increase in the number of postings for PSWs, Registered Nurses, and Registered Practical Nurses. Security Guards were also in high demand in 2020 which was not the case in previous years.

#### Top 10 Online Job Postings for 2020

Personal Support Workers Security Guards Registered Practical Nurses Registered Nurses Administrative Assistants Sales Associates General Laborers Customer Service Representatives Retail Sales Associates Support Workers

#### Top 10 Skills Listed in 2020 Online Job Postings

Communications Customer Service Management Valid Driver's License Sales Interpersonal Communications Detail Oriented Problem Solving Operations Leadership

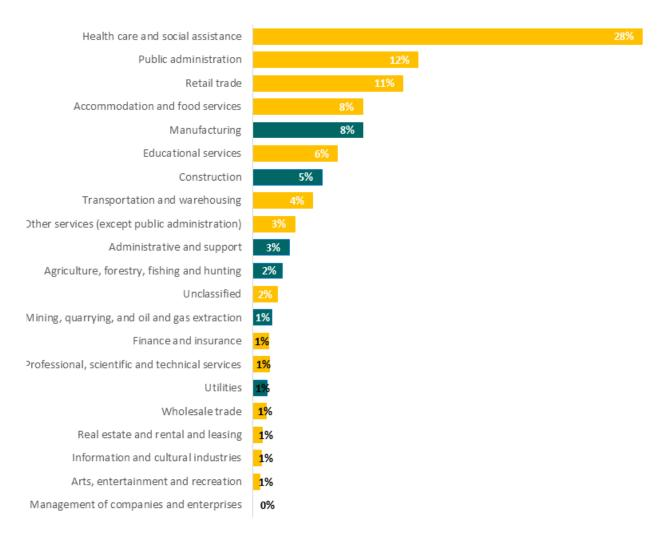


# East Algoma's Labour Market

83% of jobs in East Algoma are in the Services-Producing Sector – which includes Healthcare, Retail, Education, and all levels of Government (Shown in yellow).

17% of jobs in East Algoma are in the Goods-Producing Sector – which includes Manufacturing, Utilities, and Construction (Shown in green).

## Industries (2-Digit) in East Algoma

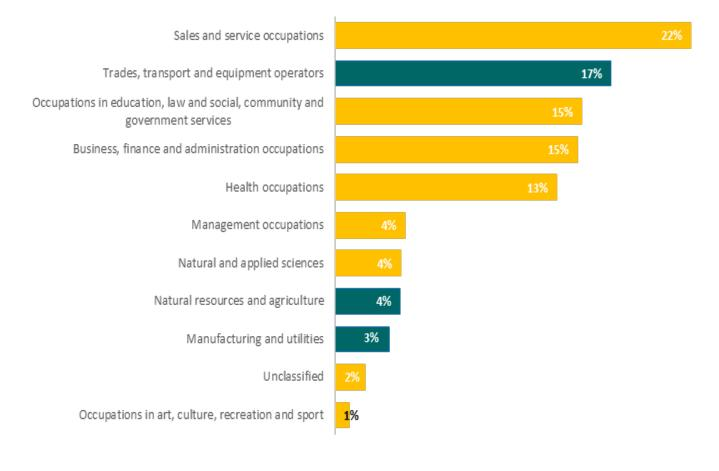


## Top 25 Industry Group 4 Digit – East Algoma

- 1. General medical and surgical hospitals
- 2. Elementary and secondary schools
- 3. Full-service restaurants and limited-service eating places
- 4. Aboriginal public administration
- 5. Grocery stores
- 6. Non-ferrous metal (except aluminum) production and processing
- 7. Provincial and territorial public administration
- 8. Local, municipal, and regional public administration
- 9. Nursing care facilities
- 10. Individual and family services
- 11. Residential developmental handicap, mental health, and substance abuse facilities
- 12. Child day-care services
- 13. Traveler accommodation
- 14. Health and personal care stores
- 15. School and employee bus transportation
- 16. Other specialty trade contractors
- 17. Farms
- 18. Building equipment contractors
- 19. Offices of other health practitioners
- 20. Services to buildings and dwellings
- 21. Community care facilities for the elderly
- 22. Out-patient care centres
- 23. Veneer, plywood, and engineered wood product manufacturing
- 24. Electric power generation, transmission, and distribution
- 25. Gasoline stations

Similar to Algoma as a whole, most people in East Algoma work in Sales and Service occupations, which are also the top occupations in the province. (Occupations associated with Services Producing Sectors shown in yellow. Occupations associated with Goods Producing Sectors are shown in green).

## Occupations (1-Digit) in East Algoma

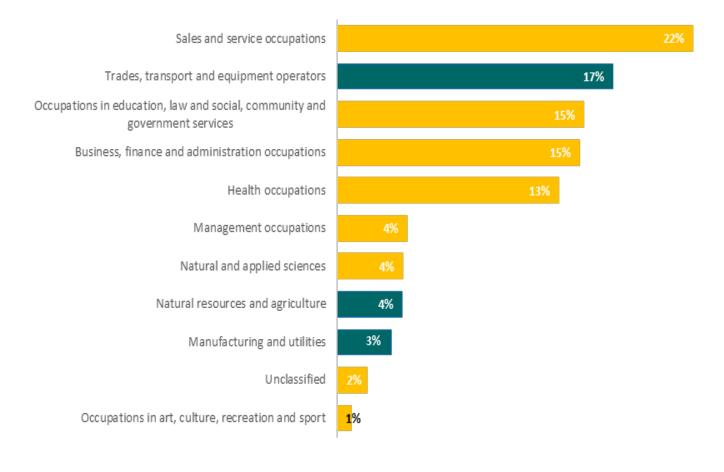


## Top 25 Top Occupations 4 Digit NOC – East Algoma

- 1. Registered nurses and registered psychiatric nurses
- 2. Nurse aides, orderlies, and patient service associates
- 3. Food counter attendants, kitchen helpers, and related support occupations
- 4. Retail salespersons
- 5. Social and <u>community service workers</u>
- 6. Cashiers
- 7. Early childhood educators and assistants
- 8. Transport truck drivers
- 9. Janitors, caretakers, and building superintendents
- 10. Light duty cleaners
- 11. General office support workers
- 12. Store shelf stockers, clerks, and order fillers
- 13. Elementary school and kindergarten teachers
- 14. Bus drivers, subway operators, and other transit operators
- 15. Secondary and elementary school teachers and educational counsellors, n.e.c.
- 16. Cooks
- 17. Administrative officers
- 18. Construction millwrights and industrial mechanics
- 19. Administrative assistants
- 20. Receptionists
- 21. Retail sales supervisors
- 22. Licensed practical nurses
- 23. Elementary and secondary school teacher assistants
- 24. Accounting and related clerks
- 25. Heavy equipment operators (except crane)

Similar to Algoma as a whole, most people in East Algoma work in Sales and Service occupations, which are also the top occupations in the province. (Occupations associated with Services Producing Sectors shown in yellow. Occupations associated with Goods Producing Sectors are shown in green).

## Occupations (1-Digit) in East Algoma

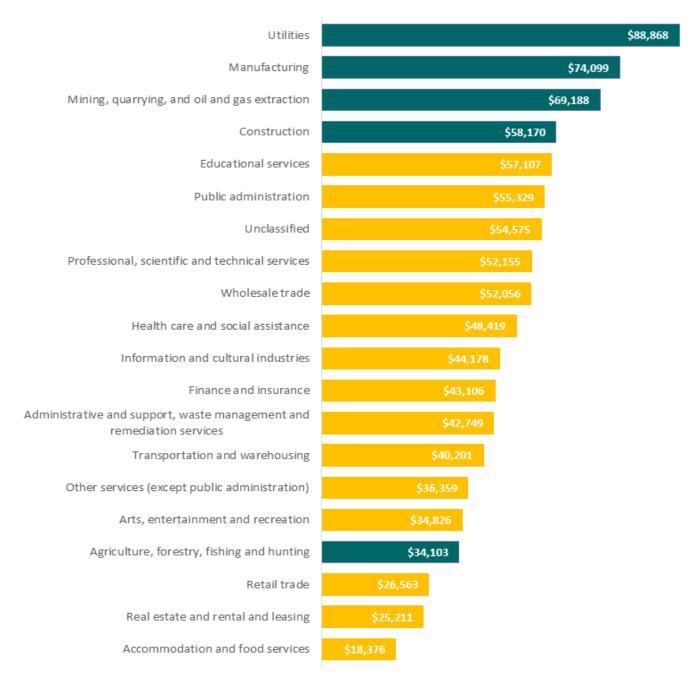




## Top 25 Top Occupations 4 Digit NOC – East Algoma

- 1. Registered nurses and registered psychiatric nurses
- 2. Nurse aides, orderlies, and patient service associates
- 3. Food counter attendants, kitchen helpers, and related support occupations
- 4. Retail salespersons
- 5. Social and community service workers
- 6. Cashiers
- 7. Early childhood educators and assistants
- 8. Transport truck drivers
- 9. Janitors, caretakers, and building superintendents
- 10. Light duty cleaners
- 11. General office support workers
- 12. Store shelf stockers, clerks, and order fillers
- 13. Elementary school and kindergarten teachers
- 14. Bus drivers, subway operators, and other transit operators
- 15. Secondary and elementary school teachers and educational counsellors, n.e.c.
- 16. Cooks
- 17. Administrative officers
- 18. Construction millwrights and industrial mechanics
- 19. Administrative assistants
- 20. Receptionists
- 21. Retail sales supervisors
- 22. Licensed practical nurses
- 23. Elementary and secondary school teacher assistants
- 24. Accounting and related clerks
- 25. Heavy equipment operators (except crane)

## Industries (2-Digit) in East Algoma by Wages

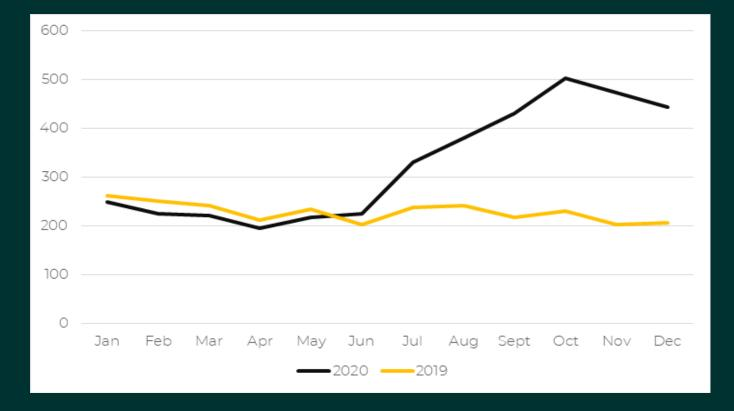


#### OMAFRA | EMSI 2020

The highest paying sectors remain the Goods Producing Sectors in East Algoma.

# Job **Postings**

In East Algoma, there was little change in Online Job Postings in early 2020 compared to 2019, but online postings increase significantly in the second half of 2020.



Monthly Online Job Postings

#### Top 10 Online Job Postings for 2020

Personal Support Workers **Registered Practical Nurses Registered Nurses** General Laborers Security Guards Real Estate Salespeople Administrative Assistants Early Childhood Educators Bilingual Customer Service Representatives Service Attendants **Equipment Operators Delivery Drivers Mystery Shoppers** Pharmacists **Direct Support Professionals Production Managers** Medical Laboratory Technologists Office Assistants

#### Top 10 Skills Listed in 2020 Online Job Postings

Communications Customer Service Management Interpersonal Communications Valid Driver's License Detail Oriented Planning Operations Problem Solving Sales Written Communication Computer Literacy Microsoft Excel Leadership Time Management

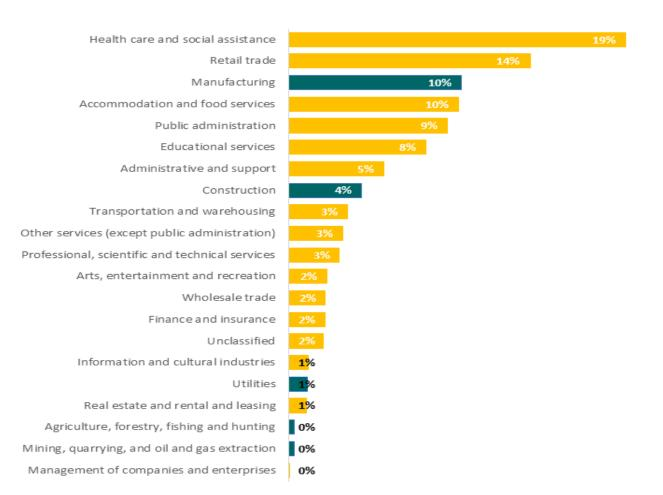


# Sault Ste. Marie's

85% of jobs in Sault Ste. Marie are in the Services-Producing Sector – which includes Healthcare, Retail, Education, and all levels of Government (Shown in yellow).

15% of jobs in Marie are in the Goods-Producing Sector – which includes Manufacturing, Utilities, and Construction (Shown in green).

## Industries (2-Digit) in Sault Ste. Marie



## Top 25 Industry Groups 4 Digit NAICS – Sault Ste. Marie

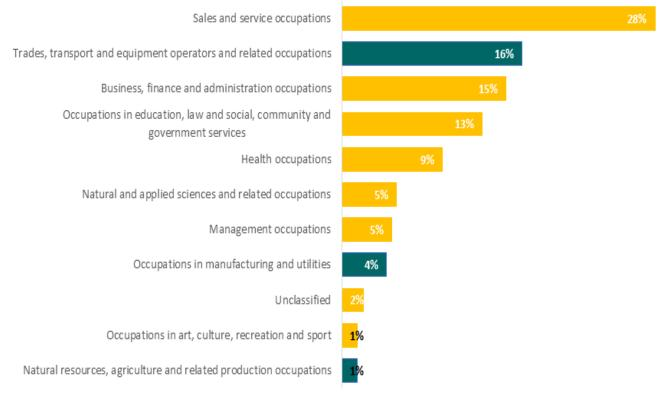
- 1. Full-service restaurants and limited-service eating places
- 2. Iron and steel mills and ferro-alloy manufacturing
- 3. General medical and surgical hospitals
- 4. Elementary and secondary schools
- 5. Local, municipal, and regional public administration
- 6. Grocery stores
- 7. Provincial and territorial public administration
- 8. Business support services
- 9. Individual and family services
- 10. Unclassified
- 11. Community colleges and C.E.G.E.P.s
- 12. Other federal services (9112-9119)
- 13. Building material and supplies dealers
- 14. Nursing care facilities
- 15. Residential developmental handicap, mental health, and substance abuse facilities
- 16. Traveler accommodation
- 17. Health and personal care stores
- 18. Building equipment contractors
- 19. Services to buildings and dwellings
- 20. Automobile dealers
- 21. Offices of dentists
- 22. Out-patient care centres
- 23. Clothing stores
- 24. Depository credit intermediation
- 25. Department stores



As you might expect, the ranking of Occupations in Sault Ste. Marie follows the same trends as Algoma given the relative size of the population. Most people work in Sales and Service occupations, which are also the top occupations in the province.

Occupations associated with Services Producing Sectors shown in yellow. Occupations associated with Goods Producing Sectors are shown in green.

## Occupations (1 Digit) in Sault Ste Marie

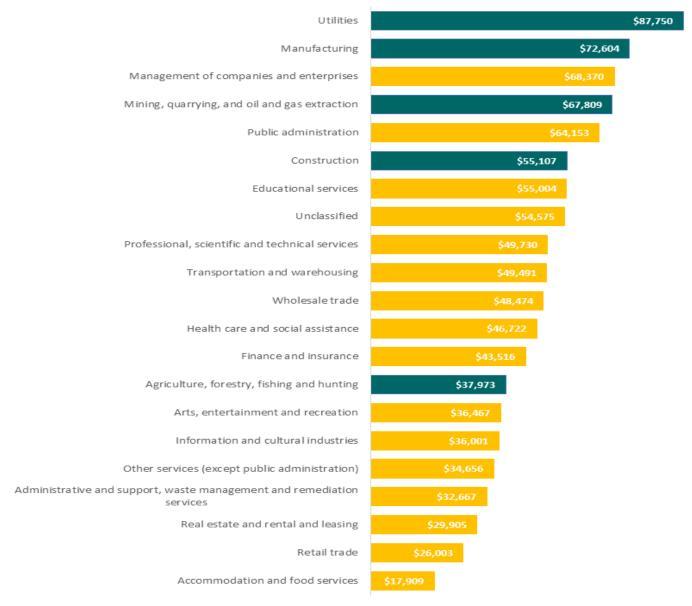


# Top 25 Top Occupations 4 Digit NOC – Sault Ste, Marie

#### 1. Retail salespersons

- 2. Food counter attendants, kitchen helpers, and related support occupations
- 3. Cashiers
- 4. Registered nurses and registered psychiatric nurses
- 5. Nurse aides, orderlies, and patient service associates
- 6. Unclassified
- 7. Social and community service workers
- 8. Store shelf stockers, clerks, and order fillers
- 9. Other customer and information services representatives
- 10. Janitors, caretakers, and building superintendents
- 11. Cooks
- 12. Retail sales supervisors
- 13. Transport truck drivers
- 14. Light duty cleaners
- 15. Construction millwrights and industrial mechanics
- 16. General office support workers
- 17. Elementary school and kindergarten teachers
- 18. Administrative officers
- 19. Secondary and elementary school teachers and educational counsellors, n.e.c.
- 20. Early childhood educators and assistants
- 21. Receptionists
- 22. Administrative assistants
- 23. Food and beverage servers
- 24. Accounting and related clerks
- 25. Retail and wholesale trade managers

## Industries (2-Digit) in Sault Ste. Marie by Wages



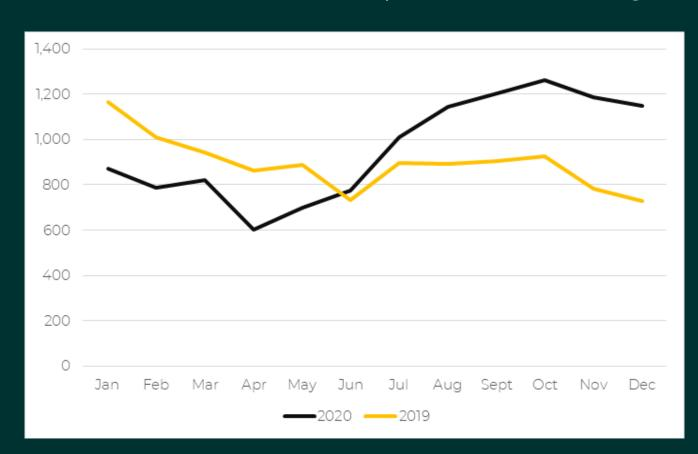
#### OMAFRA | EMSI 2020



The highest paying sectors in Sault Ste. Marie remains the Goods Producing Sectors, but Mangment of Companies and Enterprises and Public Administration make an appearance in the Top 5.

## Job **Postings**

As a result of COVID restrictions, job postings dropped immediately in Sault Ste. Marie in March and April 2020. However, as the restrictions eased, job postings rose across the region and were significantly higher than 2019 postings.



Monthly Online Job Postings

#### Top 10 Online Job Postings for 2020

Personal Support Workers Security Guards **Registered Practical Nurses** Sales Associates Administrative Assistants **Retail Sales Associates** Support Workers **Registered Nurses** Customer Service Representatives **Delivery Drivers Pharmacy Assistants** Store Managers Mall Sales Associates **Retail Merchandisers** Dental Assistants **General Laborers** Housekeepers Merchandising Service Associates Line Cooks Maintenance Technicians

#### Top 10 Skills Listed in 2020 Online Job Postings

Communications Customer Service Management Sales Valid Driver's License Problem Solving Interpersonal Communications Detail Oriented Leadership Operations Computer Literacy Time Management Planning Written Communication Organizational Skills

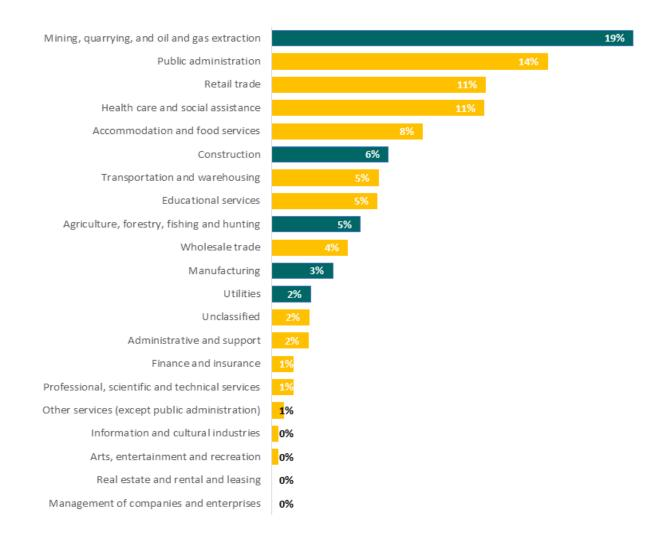


# Superior East's Labour Market

65% of jobs in Algoma are in the Services-Producing Sector – which includes Healthcare, Retail, Education, and all levels of Government (Shown in yellow).

35% of jobs in Algoma are in the Goods-Producing Sector – which includes Mining, Utilities, and Construction (Shown in green..

## Industries (2-Digit) in Superior East

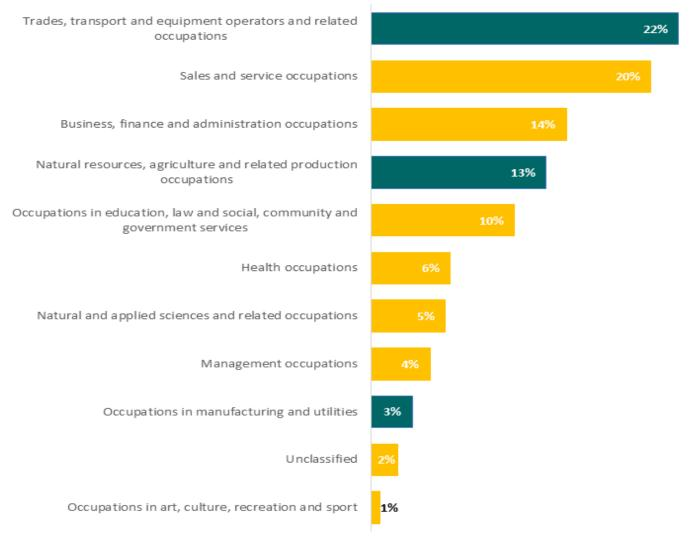


## Top 25 Industry Groups 4 Digit NAICS – Superior East

- 1. Metal ore mining
- 2. General medical and surgical hospitals
- 3. Elementary and secondary schools
- 4. Provincial and territorial public administration
- 5. Support activities for mining, and oil and gas extraction
- 6. Full-service restaurants and limited-service eating places
- 7. Lumber, millwork, hardware, and other building supplies merchant wholesalers
- 8. Grocery stores
- 9. Local, municipal, and regional public administration
- 10. Logging
- 11. Aboriginal public administration
- 12. Traveler accommodation
- 13. Residential building construction
- 14. Sawmills and wood preservation
- 15. Gasoline stations
- 16. Rail transportation
- 17. Building equipment contractors
- 18. Unclassified
- 19. Other federal services (9112-9119)
- 20. Electric power generation, transmission, and distribution
- 21. Employment services
- 22. Individual and family services
- 23. Automobile dealers
- 24. Postal service
- 25. Specialized freight trucking

As you might expect, the ranking of occupations (by job classification) follows the same trends as the Industry makeup in Superior East. Unlike other regions in Algoma – Trades, transport, and equipment operators top the list of occupations.

## **Occupations (1-Digit) in Superior East**



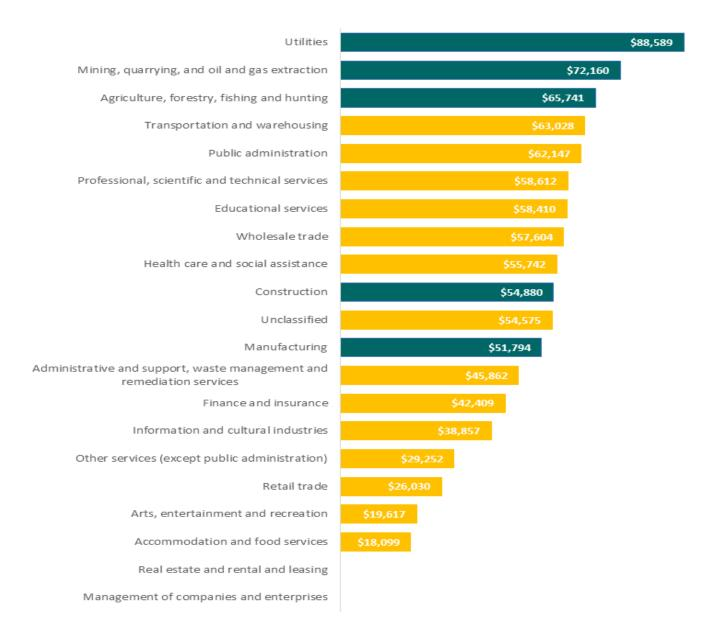
## Top 25 Occupations 4 Digit NOC – Superior East

- 1. Underground production and development miners
- 2. Transport truck drivers
- 3. Cashiers
- 4. Retail salespersons
- 5. Registered nurses and registered psychiatric nurses
- 6. Construction millwrights and industrial mechanics
- 7. Unclassified
- 8. Food counter attendants, kitchen helpers, and related support occupations
- 9. Heavy-duty equipment mechanics
- 10. Supervisors, mining, and quarrying
- 11. Heavy equipment operators (except crane)
- 12. Store shelf stockers, clerks, and order fillers
- 13. Elementary school and kindergarten teachers
- 14. Sales and account representatives wholesale trade (non-technical)
- 15. Secondary and elementary school teachers and educational counsellors,

n.e.c.

- 16. General office support workers
- 17. Construction trades helpers and labourers
- 18. Janitors, caretakers, and building superintendents
- 19. Retail sales supervisors
- 20. Light duty cleaners
- 21. Police officers (except commissioned)
- 22. Elementary and secondary school teacher assistants
- 23. Administrative officers
- 24. Accounting and related clerks
- 25. Cooks

## Industries (2-Digit) in Superior East by Wages



#### OMAFRA | EMSI 2020

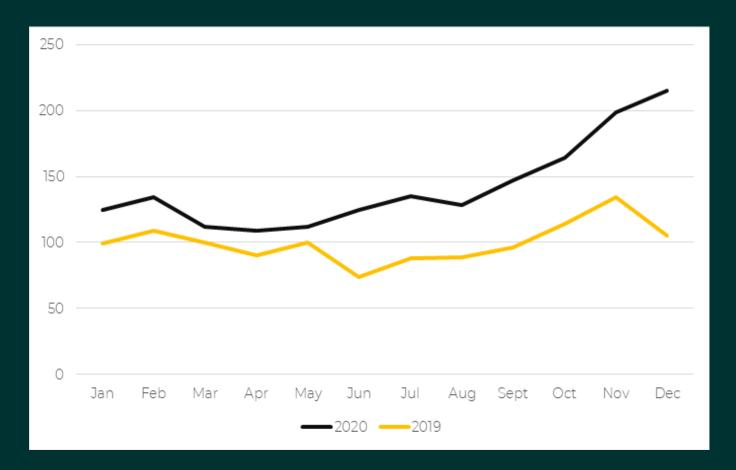


The highest paying sectors are the Goods Producing Sectors. In Superior East, those represent Mining, Utilities, and Forestry.

## Job **Postings**

Overall job postings were higher in 2020 compared to 2019 in Superior East. There is a high demand for people in Healthcare, Food services, and Mining sectors.

## Monthly Online Job Postings



#### Top 10 Online Job Postings for 2020

Personal Support Workers **Exploration Geologists** Food Service Supervisors Cooks Security Guards Mine Superintendents Registered Practical Nurses Sawmill Supervisors Heavy Equipment Operators Heavy Equipment Mechanics **Grader Operators** Post Office Assistants Excavator Operators **Gas Station Attendants Procurement and Contract Specialists** Assistant Track Supervisors **Mechanical Supervisors** Haul Truck Operators Automotive Service Technicians Housekeeping Supervisors **Registered Nurses** 

#### Top 10 Skills Listed in 2020 Online Job Postings

Communications Operations Valid Driver's License Management Detail Oriented Interpersonal Communications Written Communication Self-Motivation Leadership Microsoft Office Customer Service Organizational Skills Planning Problem Solving First Aid



## **Notes:**



## www.awic.ca

672 Queen Street East Sault Ste. Marie, Ontario 705.941.9341 info@awic.ca

